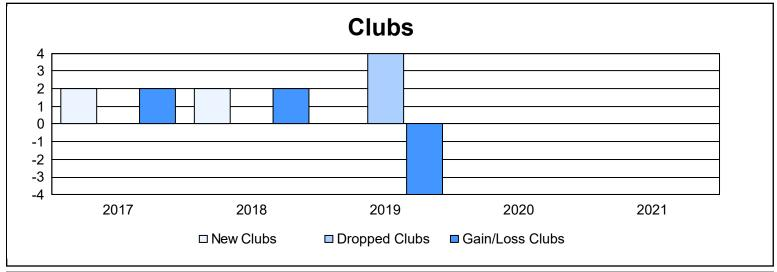
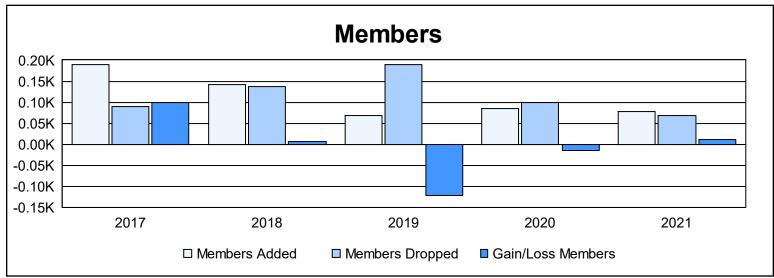
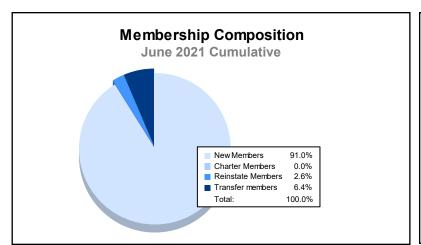
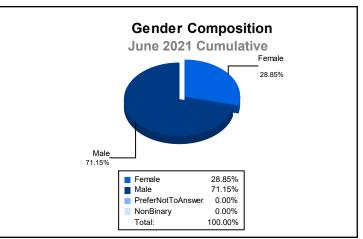
District 14 N As of June 2021 Cumulative

Year	New Clubs	Dropped Clubs	Gain/ Loss Clubs	New Members	Charter Members	Reinstate Members	Transfer Members	Total Member Added	Total Members Dropped	Gain/ Loss Members
2016-2017	2	0	2	111	77	0	1	189	89	100
2017-2018	2	0	2	89	42	4	7	142	136	6
2018-2019	0	4	-4	56	0	3	8	67	189	-122
2019-2020	0	0	0	63	0	4	18	85	99	-14
2020-2021	0	0	0	71	0	2	5	78	68	10
Average	1	1	0	78	24	3	8	112	116	-4









MBR0065 Page 2 of 2 6/7/2022 2:06:57PM